


APHB1608LZGKSYKC

1.6 x 0.8 x 0.5 mm Bi-Color Surface Mount LED



DESCRIPTIONS

- The Green source color devices are made with InGaN on Sapphire Light Emitting Diode
- The Super Bright Yellow device is made with AlGaInP (on GaAs substrate) light emitting diode chip
- Electrostatic discharge and power surge could damage the LEDs
- . It is recommended to use a wrist band or anti-electrostatic glove when handling the LEDs
- · All devices, equipments and machineries must be electrically grounded

FEATURES

- 1.6 x 0.8 mm SMD LED, 0.5 mm thickness
- · Compatible with reflow soldering
- Available in various color combination
- · Package: 2000 pcs / reel
- Moisture sensitivity level: 3
- · Tinned pads for improved solderability
- RoHS compliant

APPLICATIONS

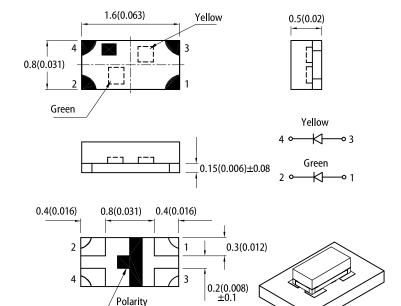
- Backlight
- · Status indicator
- · Home and smart appliances
- · Wearable and portable devices
- · Healthcare applications

ATTENTION

Observe precautions for handling electrostatic discharge sensitive devices



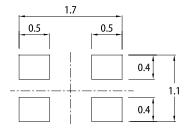
PACKAGE DIMENSIONS



RECOMMENDED SOLDERING PATTERN

Mark

(units: mm; tolerance: \pm 0.1)



- 1. All dimensions are in millimeters (inches)
- Tolerance is ±0.15(0.006") unless otherwise noted.
 The specifications, characteristics and technical data described in the datasheet are subject to
- change without prior notice.

 The device has a single mounting surface. The device must be mounted according to the specifications.

SELECTION GUIDE

| Part Number | Emitting Color | Lens Type | lv (mcd) (| @ 2mA ^[2] | Viewing Angle [1] | |
|--------------------|-------------------------------|-------------|------------|----------------------|-------------------|--|
| rait Nullibel | (Material) | Lens Type | Min. | Тур. | 201/2 | |
| ADUDAGGA ZOVOVICO | Green (InGaN) | Water Olean | 20 | 40 | 4000 | |
| APHB1608LZGKSYKC - | Super Bright Yellow (AlGalnP) | Water Clear | 6 | 10 | 130° | |

Notes.
1. 61/2 is the angle from optical centerline where the luminous intensity is 1/2 of the optical peak value.
2. Luminous intensity / luminous flux: +/-15%.

3. Luminous intensity value is traceable to CIE127-2007 standards.





ELECTRICAL / OPTICAL CHARACTERISTICS at T_A=25°C

| Parameter | Symbol | Emitting Color | Value | | | l lmi4 |
|---|---------------------------------|------------------------------|------------|--------------|------------|--------|
| | | | Min. | Тур. | Max. | Unit |
| Wavelength at Peak Emission I _F = 2mA | λ_{peak} | Green Super Bright Yellow | - | 515 590 | - | nm |
| Dominant Wavelength I _F = 2mA | λ _{dom} ^[1] | Green Super Bright Yellow | - | 525 590 | - | nm |
| Spectral Bandwidth at 50% Φ REL MAX I _F = 2mA | Δλ | Green Super Bright Yellow | - | 35 20 | - | nm |
| Capacitance | С | Green Super Bright Yellow | - | 45 20 | - | pF |
| Forward Voltage I _F = 2mA | V _F ^[2] | Green Super Bright Yellow | 2.2 1.5 | 2.65 1.85 | 3.1 2.1 | V |
| Reverse Current (V _R = 5V) | I _R | Green Super Bright Yellow | - | - | 50 10 | uA |

Notes:

ABSOLUTE MAXIMUM RATINGS at T_A=25°C

| Donomoton | 0 | Va | | |
|---|--------------------------------|--------|---------------------|------|
| Parameter | Symbol | Green | Super Bright Yellow | Unit |
| Power Dissipation | P _D | 102.5 | 75 | mW |
| Reverse Voltage | V _R | 5 | 5 | V |
| Junction Temperature | T _j | 115 | 115 | °C |
| Operating Temperature | T _{op} | -40 to | °C | |
| Storage Temperature | T _{stg} | -40 to | °C | |
| DC Forward Current | I _F | 25 | 30 | mA |
| Peak Forward Current | I _{FM} ^[1] | 150 | 175 | mA |
| Electrostatic Discharge Threshold (HBM) | - | 450 | 3000 | V |

Notes:
1. 1/10 Duty Cycle, 0.1ms Pulse Width.
2. Relative humidity levels maintained between 40% and 60% in production area are recommended to avoid the build-up of static electricity – Ref JEDEC/JESD625-A and JEDEC/J-STD-033.

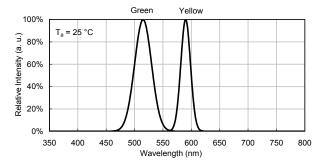


^{1.} The dominant wavelength (λd) above is the setup value of the sorting machine. (Tolerance λd:±1nm.)
2. Forward voltage: ±0.1V.
3. Wavelength value is traceable to CIE127-2007 standards.
4. Excess driving current and / or operating temperature higher than recommended conditions may result in severe light degradation or premature failure.

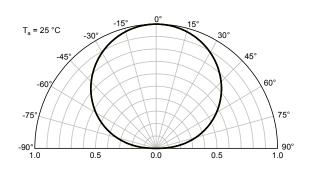


TECHNICAL DATA

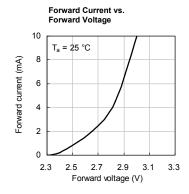
RELATIVE INTENSITY vs. WAVELENGTH

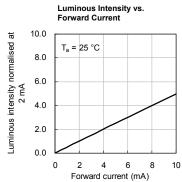


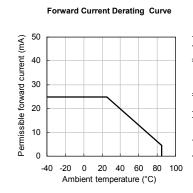
SPATIAL DISTRIBUTION

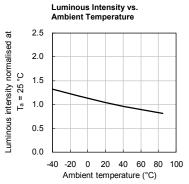




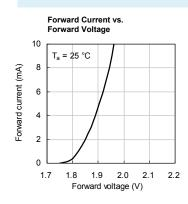


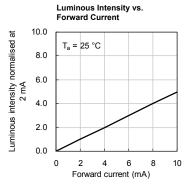


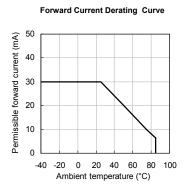


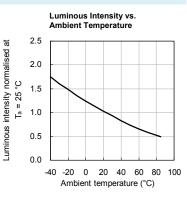


SUPER BRIGHT YELLOW





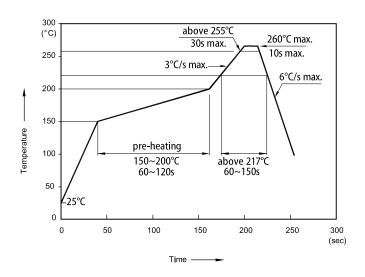






TECHNICAL DATA

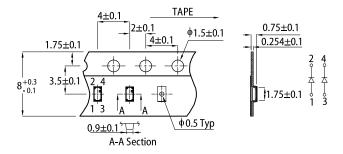
REFLOW SOLDERING PROFILE for LEAD-FREE SMD PROCESS



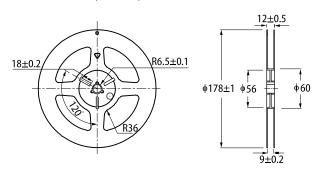
Notes

- Don't cause stress to the LEDs while it is exposed to high temperature.
- The maximum number of reflow soldering passes is 2 times.
 Reflow soldering is recommended. Other soldering methods are not recommended as they might cause damage to the product.

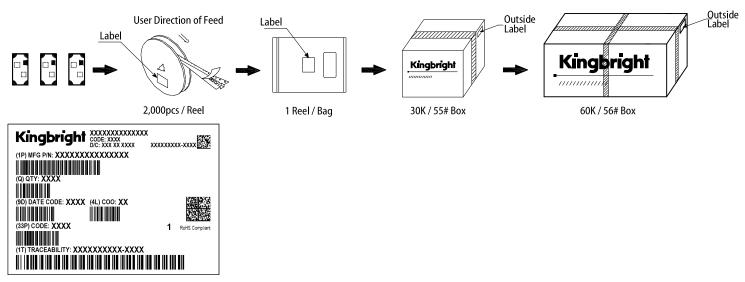
TAPE SPECIFICATIONS (units:mm)



REEL DIMENSION (units: mm)



PACKING & LABEL SPECIFICATIONS



PRECAUTIONARY NOTES

- The information included in this document reflects representative usage scenarios and is intended for technical reference only.
- The part number, type, and specifications mentioned in this document are subject to future change and improvement without notice. Before production usage customer should refer to the latest datasheet for the updated specifications.
- When using the products referenced in this document, please make sure the product is being operated within the environmental and electrical limits specified in the datasheet. If customer usage exceeds the specified limits, Kingbright will not be responsible for any subsequent issues.

 The information in this document applies to typical usage in consumer electronics applications. If customer's application has special reliability requirements or have life-threatening
- liabilities, such as automotive or medical usage, please consult with Kingbright representative for further assistance. The contents and information of this document may not be reproduced or re-transmitted without permission by Kingbright. All design applications should refer to Kingbright application notes available at https://www.KingbrightUSA.com/Application

