

APTB1612LSURKSYKC

1.6 x 1.25 mm Bi-Color SMD Chip LED Lamp



DESCRIPTIONS

- The Hyper Red source color devices are made with AIGaInP on GaAs substrate Light Emitting Diode
- The Super Bright Yellow device is made with AlGaInP (on GaAs substrate) light emitting diode chip
- · Electrostatic discharge and power surge could damage the LEDs
- · It is recommended to use a wrist band or anti-electrostatic glove when handling the LEDs
- · All devices, equipments and machineries must be electrically grounded

FEATURES

- 1.6 mm x 1.25 mm SMD LED. 0.65 mm thickness
- Bi-color, low power consumption
- Wide viewing angle
- · Ideal for backlight and indicator
- Package: 2000 pcs / reel
- Moisture sensitivity level: 3
- RoHS compliant

APPLICATIONS

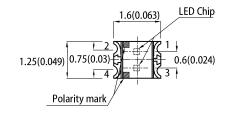
- Backlight
- Status indicator
- Home and smart appliances
- · Wearable and portable devices
- Healthcare applications

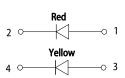
ATTENTION

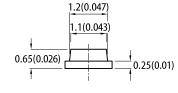
Observe precautions for handling electrostatic discharge sensitive devices

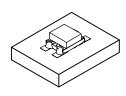


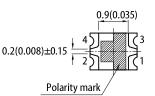
PACKAGE DIMENSIONS





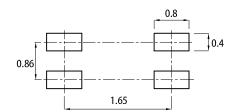






RECOMMENDED SOLDERING PATTERN

(units : mm; tolerance : ± 0.1)



Notes

1. All dimensions are in millimeters (inches)

Tolerance is ±0.2(0.008") unless otherwise noted.
The specifications, characteristics and technical data described in the datasheet are subject to

change without prior notice. The device has a single mounting surface. The device must be mounted according to the specifications 4.

SELECTION GUIDE

Part Number	Emitting Color (Material)	Lens Type	lv (mcd) @ 2mA ^[2]		Viewing Angle ^[1]	
			Min.	Тур.	201/2	
	Hyper Red (AlGaInP)	Weter Clear	10	20		
			*4	*9	*9 10 150°	
	Super Bright Yellow	Water Clear	4	10		
	(AlGaInP)		*4	*10		

Notes

1. 01/2 is the angle from optical centerline where the luminous intensity is 1/2 of the optical peak value
2. Luminous intensity / luminous flux: +/-15%.
4. Luminous intensity value is traceable to CE27 2007 standards

Luminous intensity value is traceable to CIE127-2007 standards.

Kingbright

ELECTRICAL / OPTICAL CHARACTERISTICS at T_A=25°C

Parameter	Symbol	Emitting Color	Value			Unit
			Min.	Тур.	Max.	
Wavelength at Peak Emission $I_F = 2mA$	λ_{peak}	Hyper Red Super Bright Yellow	-	645 590	-	nm
Dominant Wavelength I _F = 2mA	λ_{dom} ^[1]	Hyper Red Super Bright Yellow	-	630 590	-	nm
Spectral Bandwidth at 50% Φ REL MAX I _F = 2mA	Δλ	Hyper Red Super Bright Yellow	-	28 20	-	nm
Capacitance	С	Hyper Red Super Bright Yellow	-	35 20	-	pF
Forward Voltage $I_F = 2mA$	V _F ^[2]	Hyper Red Super Bright Yellow	1.5 1.5	1.75 1.85	2.1 2.1	V
Reverse Current (V _R = 5V)	I _R	Hyper Red Super Bright Yellow	-	-	10 10	uA

Notes:

The dominant wavelength (λd) above is the setup value of the sorting machine. (Tolerance λd : ±1nm.)
Forward voltage: ±0.1V.
Wavelength value is traceable to CIE127-2007 standards.
Excess driving current and / or operating temperature higher than recommended conditions may result in severe light degradation or premature failure.

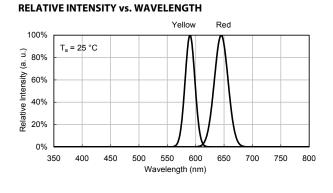
Parameter	Symbol	Value			
- urumeter	Cymbol	Hyper Red	Super Bright Yellow	Unit	
Power Dissipation	P _D	75	75	mW	
Reverse Voltage	V _R	5	5	V	
Junction Temperature	TJ	115	115	°C	
Operating Temperature	T _{op}	-40 To +85			
Storage Temperature	T _{stg}	-40 To +85			
DC Forward Current	l _F	30	30	mA	
Peak Forward Current	I _{FM} ^[1]	185	175	mA	
Electrostatic Discharge Threshold (HBM)	-	3000	3000	V	

ABSOLUTE MAXIMUM RATINGS at T_A=25°C

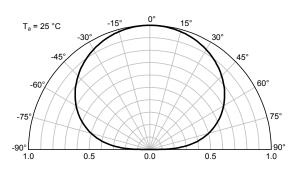
Notes: 1. 1/10 Duty Cycle, 0.1ms Pulse Width. 2. Relative humidity levels maintained between 40% and 60% in production area are recommended to avoid the build-up of static electricity – Ref JEDEC/JESD625-A and JEDEC/J-STD-033.

Kingbright

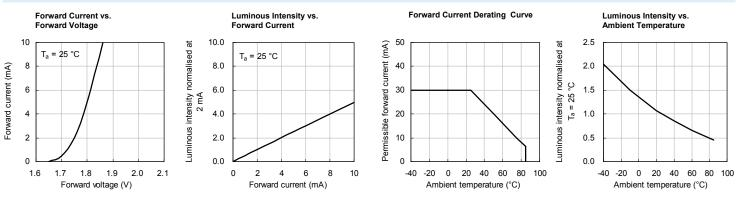
TECHNICAL DATA



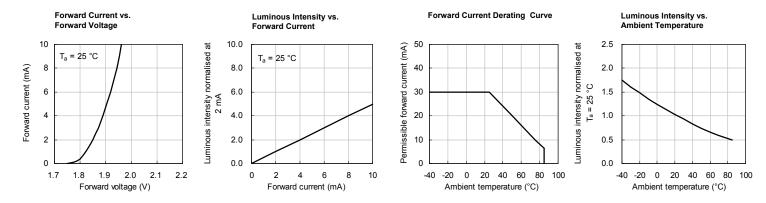
SPATIAL DISTRIBUTION



HYPER RED



SUPER BRIGHT YELLOW



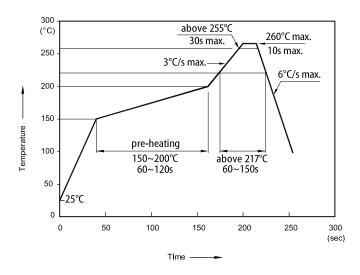
€ 2017 Kingbright. All Rights Reserved. Spec No: DSAO4545 / 1203002476 Rev No: V.2A Date: 07/13/2017

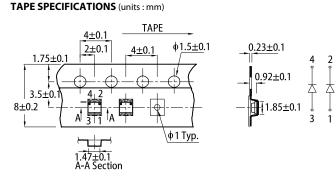
Kingbright

APTB1612LSURKSYKC

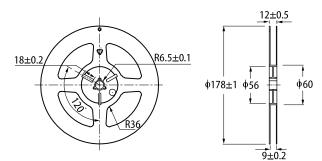
TECHNICAL DATA

REFLOW SOLDERING PROFILE for LEAD-FREE SMD PROCESS





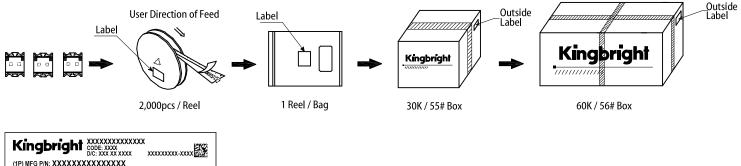
REEL DIMENSION (units : mm)




Notes

 Don't cause stress to the LEDs while it is exposed to high temperature.
The maximum number of reflow soldering passes is 2 times.
Reflow soldering is recommended. Other soldering methods are not recommended as they might cause damage to the product

PACKING & LABEL SPECIFICATIONS





PRECAUTIONARY NOTES

- The information included in this document reflects representative usage scenarios and is intended for technical reference only.
- The part number, type, and specifications mentioned in this document are subject to future change and improvement without notice. Before production usage customer should refer to the latest datasheet for the updated specifications. 2
- 3. When using the products referenced in this document, please make sure the product is being operated within the environmental and electrical limits specified in the datasheet. If customer usage exceeds the specified limits. Kingbright will not be responsible for any subsequent issues. The information in this document applies to typical usage in consumer electronics applications. If customer's application has special reliability requirements or have life-threatening
- 4. The contents and information of this document may not be reproduced or re-transmitted without permission by Kingbright. All design applications should refer to Kingbright application notes available at <u>http://www.KingbrightUSA.com/Application</u> 5
- 6 onNotes