

#### 1.6x1.5mm BI-COLOR SMD CHIP LED LAMP

Part Number: APTB1615SGNC-F01

Super Bright Green Pure Orange

#### **Features**

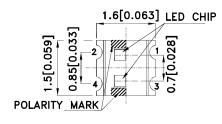
- 1.6mmx1.5mm SMT LED, 0.7mm thickness.
- Low power consumption.
- Wide viewing angle.
- Ideal for backlight and indicator.
- Various colors and lens types available.
- Package: 2000pcs / reel.
- Moisture sensitivity level : level 3.
- RoHS compliant.

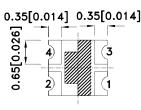
#### Description

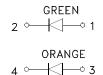
The Super Bright Green source color devices are made with Gallium Phosphide Green Light Emitting Diode.

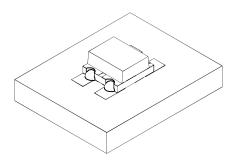
The Pure Orange source color devices are made with Gallium Arsenide Phosphide on Gallium Phosphide Pure Orange Light Emitting Diode.

#### **Package Dimensions**









- 1. All dimensions are in millimeters (inches).
- 2. Tolerance is  $\pm 0.2 (0.008")$  unless otherwise noted.
- The specifications, characteristics and technical data described in the datasheet are subject to change without prior notice.
   The device has a single mounting surface. The device must be mounted according to the specifications.

SPEC NO: DSAF1103 **REV NO: V.3A** DATE: JAN/05/2013 PAGE: 1 OF 6 APPROVED: WYNEC **CHECKED: Allen Liu** DRAWN: F.Cui ERP: 1203002102

#### **Selection Guide**

Part No.	Dice	Lens Type	lv (mcd) [2] @ 20mA		Viewing Angle [1]
			Min.	Тур.	201/2
APTB1615SGNC-F01	Super Bright Green (GaP)	Water Clear	5	12	120°
			*5	*12	
	Pure Orange (GaAsP/GaP)		8	15	
			*3	*8	

#### Notes:

- θ1/2 is the angle from optical centerline where the luminous intensity is 1/2 of the optical peak value.
   Luminous intensity/ luminous Flux: +/-15%.

#### Electrical / Optical Characteristics at TA=25°C

Symbol	Parameter	Device	Ty	/p.	Max.	Units	Test Conditions
λpeak	Peak Wavelength	Super Bright Green Pure Orange	565 607	*565 *607		nm	IF=20mA
λD [1]	Dominant Wavelength	Super Bright Green Pure Orange	568 610	*568 *602		nm	I==20mA
Δλ1/2	Spectral Line Half-width	Super Bright Green Pure Orange	-	0 5		nm	IF=20mA
С	Capacitance	Super Bright Green Pure Orange	15 15			pF	VF=0V;f=1MHz
VF [2]	Forward Voltage	Super Bright Green Pure Orange	2.2 2.05		2.5 2.5	V	IF=20mA
lR	Reverse Current	Super Bright Green Pure Orange			10 10	uA	V <sub>R</sub> = 5V

#### Notes:

- 1.Wavelength: +/-1nm.

### Absolute Maximum Ratings at TA=25°C

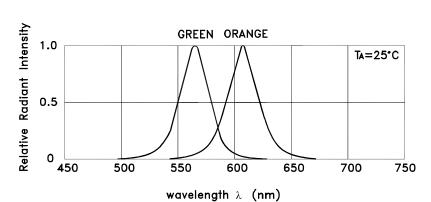
Parameter	Super Bright Green	Pure Orange	Units			
Power dissipation	62.5	62.5	mW			
DC Forward Current	25	25	mA			
Peak Forward Current [1]	140	145	mA			
Reverse Voltage	5					
Operating Temperature	-40°C To +85°C					
Storage Temperature	-40°C To +85°C					

1. 1/10 Duty Cycle, 0.1ms Pulse Width.

SPEC NO: DSAF1103 **REV NO: V.3A** DATE: JAN/05/2013 PAGE: 2 OF 6 APPROVED: WYNEC **CHECKED: Allen Liu** DRAWN: F.Cui ERP: 1203002102

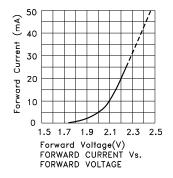
<sup>\*</sup>Luminous intensity value is traceable to the CIE127-2007 compliant national standards.

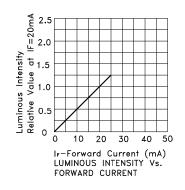
<sup>2.</sup> Forward Voltage: +/-0.1V.
\*Wavelength value is traceable to the CIE127-2007 compliant national standards.

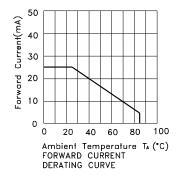


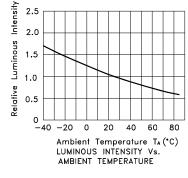
RELATIVE INTENSITY Vs. WAVELENGTH

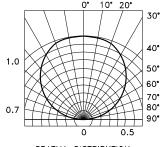
#### APTB1615SGNC-F01 Super Bright Green







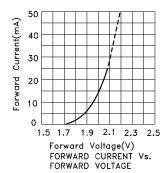


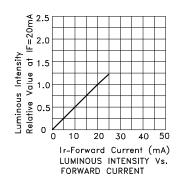


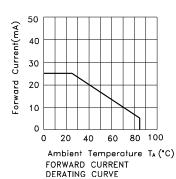
SPATIAL DISTRIBUTION

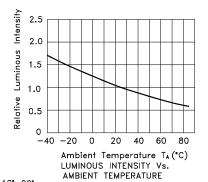
SPEC NO: DSAF1103 APPROVED: WYNEC REV NO: V.3A CHECKED: Allen Liu DATE: JAN/05/2013 DRAWN: F.Cui PAGE: 3 OF 6 ERP: 1203002102

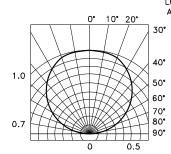
### **Pure Orange**











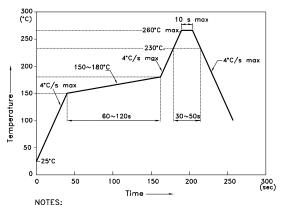
SPATIAL DISTRIBUTION

SPEC NO: DSAF1103 APPROVED: WYNEC REV NO: V.3A CHECKED: Allen Liu DATE: JAN/05/2013 DRAWN: F.Cui PAGE: 4 OF 6 ERP: 1203002102

#### APTB1615SGNC-F01

Reflow soldering is recommended and the soldering profile is shown below. Other soldering methods are not recommended as they might cause damage to the product.

Reflow Soldering Profile For Lead-free SMT Process.



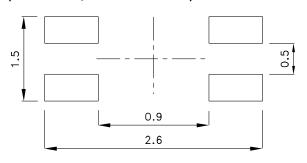
- NOTES:

  1.We recommend the reflow temperature 245°C(+/-5°C). The maximum soldering temperature should be limited to 260°C.

  2.Don't cause stress to the epoxy resin while it is exposed to high temperature.

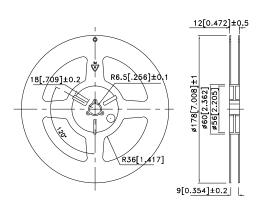
  3.Number of reflow process shall be 2 times or less.

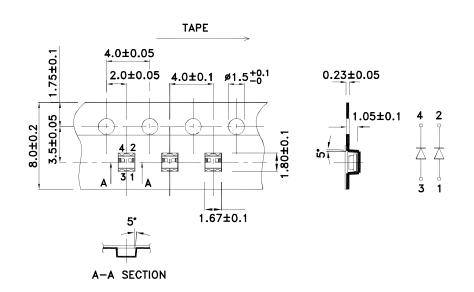
#### **Recommended Soldering Pattern** (Units: mm; Tolerance: ± 0.1)



#### **Tape Dimensions** (Units: mm)

#### **Reel Dimension**





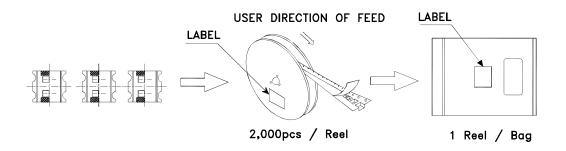
SPEC NO: DSAF1103 APPROVED: WYNEC

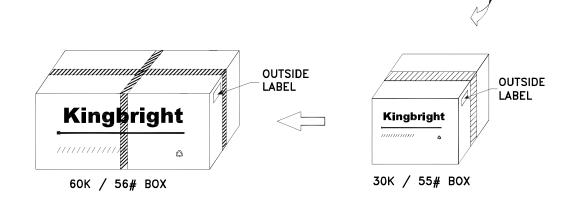
**REV NO: V.3A CHECKED: Allen Liu**  DATE: JAN/05/2013 DRAWN: F.Cui

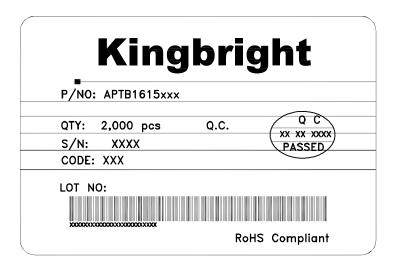
PAGE: 5 OF 6 ERP: 1203002102

### PACKING & LABEL SPECIFICATIONS

#### APTB1615SGNC-F01







All design applications should refer to Kingbright application notes available at <a href="http://www.KingbrightUSA.com/ApplicationNotes">http://www.KingbrightUSA.com/ApplicationNotes</a>

SPEC NO: DSAF1103 APPROVED: WYNEC REV NO: V.3A CHECKED: Allen Liu DATE: JAN/05/2013 DRAWN: F.Cui PAGE: 6 OF 6 ERP: 1203002102